

Journal of Nuts

Journal homepage: ijnrs.damghaniau.ac.ir



Optimizing Hairy Root Culture Media Using Salts and Vitamin Modifications in *Corylus avellana* L.

Zohre Vahedi, Sara Alsaddat Rahpeyma^{*}, Jafar zolala

Department of Agricultural Biotechnology, Shahid Bahonar University of Kerman, Kerman, Iran. P.O. Box: 76169-133

ARTICLEINFO	ABSTRACT				
Keywords:	Paclitaxel (taxol) has been recognized as a very effective anti-cancer drug. Today, hazelnuts, as				
Ascorbic Acid;	one of the natural sources of this medicinal compound, have been heeded more than before.				
Citric Acid;	Optimizing culture conditions to promote hairy root growth is an important step towards the				
Hairy root;	production of medicinal metabolites. In this study, we developed an efficient culture medium to				
Hazelnut;	increase the production of hazelnut hairy roots. To achieve this aim, different intensities (full, $\frac{1}{2}$ and				
Medium;	-				
Vitamin	$\frac{1}{4}$) of WPM, SH, NRM, and DKW media, and the replacement of vitamins with the B5 medium				
	vitamins were evaluated. We found that $\frac{1}{4}$ WPM + vit B5 increased hairy roots growth in solid				
	nursery medium and $\frac{1}{4}$ SH + vit B5 was the effective media for hairy roots development in liquid				
	culture media. Appling 100 mg Γ^1 ascorbic acid and citric acid reduced the browning of hairy roots				
	and improved their growth rate. The paclitaxel production in hairy roots was assured by using				
	HPLC.				

Abbreviation AA Ascorbic Acid, CA Citric Acid, DKW Driver Kuniyuki, DW Dry Weight, PC Paclitaxel, WPM Woody Plant Medium, NRM Nas and Read Medium, SH Schenk and Hildebrandt medium

Introduction

Paclitaxel[©](PC) is a diterpenoid plant metabolite with potent anti-mitotic action and accordingly, with biological anti-cancer activities (Kohler and Goldspiel, 1994; Schiff *et al.*, 1979). *Taxus* spp. has been the first and main source of PC. The major limitation is its massive demands and low supply of this compound due to the low PC content in *Taxus* spp. Direct extraction of PC from the bark of *Taxus* has exposed this tree to the risk of extinction. The biotechnological approaches, such as cell suspension culture and hairy root culture are

promising methods to eliminate these limitations in PC production (Bestoso *et al.*, 2006). In addition, *Taxus* spp., hazelnut (*Corylus avellana*) has also been defined as the only angiosperm which can produce PC (Hoffman, 1998; Service, 2000). However, the PC contents in hazelnut tissues are lower than their contents in *yew*, hazelnut is an easily accessible plant, and its *in vitro* culture is more reliable than yew (Bestoso *et al.*, 2006; Gallego *et al.*, 2015). Recently, several studies have also disseminated hazel cell culture as a new source of PC (Rahpeyma *et al.*, 2015; Salehi *et al.*, 2017; Salehi *et al.*, 2019a). Hazelnut cell cultures are potent in modifying PC content (Rahpeyma *et al.*, 2017;

*Corresponding author: Email address: s.rahpeyma@uk.ac.ir

Received: 9August 2020; Received in revised form:4 October 2020; Accepted: 20 November 2020 DOI: 10.22034/jon.2021.1917392.1100

Salehi *et al.*, 2019a). Besides, hazelnut is considered as a valuable source of proteins, phenolic components, vitamins, and antioxidants (Alasalvar *et al.*, 2006; Amaral *et al.*, 2005).

Since the importance of PC, attempts have been made to declare and improve its production sources (Jalalipour Parizi *et al.*, 2020; Kumar *et al.*, 2019; Salehi *et al.*, 2019b).

Transgenic hairy roots are the biotechnological platforms that have been revolutionized the production and development of plant secondary metabolites. They are unique in their genetic and biosynthetic stability, faster and hormone-independent growing, more easily maintaining and synthesizing a wide range of chemical compounds (Giri and Narasu, 2000; Shanks and Morgan, 1999). The most noticeable upside of hairy root cultures is that they often exhibit the same or higher biosynthetic capacity for secondary metabolites than their mother plants (Anthony and Davey, 2010). Hairy roots have also been considered as the efficient biological systems for commercial-scale production, clarification of biosynthetic pathways, and metabolic engineering of secondary metabolites (Sharma et al., 2013). They have been introduced as a novel system for taxol production (Kim et al., 2009) capable of substantial enhancement of PC content in Taxus hairy roots (Syklowska-Baranek et al., 2009; Sykłowska-Baranek et al., 2019). Additionally, the induction of PCproducing hairy roots has been reported in C. avellana L. by Jalalipour Parizi et al. (2020).

The composition of culture media and the growing condition have been found to significantly affect the success of plant tissue culture (Ashrafi et al., 2010; Naderi and Mahmoudi, 2017; Sarikhani and Sarikhanikhorami, 2021). Therefore, it is essential to make efforts to modify the culture medium composition by removing the disadvantages and improving the advantages of medium according to the plant and the aim of micropropagation in order to achieve a protocol for maximum regeneration (Ashrafi et al., 2009; Vahdati et al., 2009; Eshghi Khas et al., 2020). In the present study, the authors tried to access new modifications in culture media composition including mineral salts concentrations and vitamins, to optimize hairy roots culture in *C. avellana* L.

Materials and Methods

Explant preparation and hairy roots induction

The hazelnut hairy roots were induced in the *in-vitro* seedlings of *C. avellana* L. Hazelnut seeds had been collected from the Gilan Province of Iran (37.1378° N, 50.2836° E). In brief, the inoculation of *in-vitro* leaf and cotyledon explants with *Agrobacterium rhizogenesis* strain C58C1PRIA4 resulted in hairy roots formation of hazelnut. The first, hairy roots appeared 8 days after inoculation and continued for two months. *A. rhizogenesis*-free hairy roots nursery stocks was kept at solid $\frac{1}{4}$ WPM medium at 25°C in the darkroom. The transformation accuracy of hairy roots has been confirmed with PCR analysis, using the *rolC* gene in the TL-DNA and *virD* primers (Jalalipour Parizi *et al.*, 2020).

Culture media amendment experiments

Three independent experiments were carried out based on Completely Randomized Design (CRD) with five replications. In all experiments, each replication consisted of tissue culture petri dishes (100 mm x 15 mm) or Erlenmeyer flask (with a size of 100 ml) containing 30 ml medium. The first experiment, adapted from Jalalipour Pariziz et al., (2020), was performed to assess some modified media (Table 1) to improve hairy roots growth in the solid nursery media. Different concentrations of 4 basic media formed the basis of this experiment. The effects of substitution of original medium vitamins with Gamborg (B5) medium vitamin has been evaluated on hairy roots growth, separately. The media include WPM, $\frac{1}{2}$ WPM, $\frac{1}{4}$ WPM, SH, $\frac{1}{2}$ SH, $\frac{1}{4}$ SH, NRM, $\frac{1}{2}$ NRM, $\frac{1}{4}$ NRM, DKW, $\frac{1}{2}$ DKW, $\frac{1}{4}$ DKW and Also, $\frac{1}{4}$ WPM + vit B5 and $\frac{1}{4}$ SH + vit B5. The second experiment was designed to study the effect of the above-mentioned media, by the main focus on modified vitamin on hairy roots growth and

development in the liquid culture (Table 1). The third experiment was set up to evaluate the effects of different concentrations of ascorbic acid (AA) and citric acid (CA) (vitamin C) (0, 50, 100, 150, mg 1^{-1}) on *C. avellana* L. hairy roots browning.

Media	Basic Mineral Salt	Intensity	Vitamins	Intensity	Reference
WPM	Woody Plant Medium	Full	WPM	Full	Lloyd and McCown (1981)
$\frac{1}{2}$ WPM	Woody Plant Medium	$\frac{1}{2}$	WPM	$\frac{1}{2}$	Lloyd and McCown (1981)
$\frac{1}{4}$ WPM	Woody Plant Medium	$\frac{1}{4}$	WPM	$\frac{1}{4}$	Lloyd and McCown (1981)
$\frac{1}{4}$ WPM + vitB5	Woody Plant Medium	$\frac{1}{4}$	Gamborg's B5 medium	Full	Lloyd and McCown (1981), Gamborg <i>et al.</i> (1968)
SH	Schenk and Hildebrandt medium	Full	SH	Full	Schenk and Hildebrandt (1972)
$\frac{1}{2}$ SH	Schenk and Hildebrandt medium	$\frac{1}{2}$	SH	$\frac{1}{2}$	Schenk and Hildebrandt (1972)
$\frac{1}{4}$ SH	Schenk and Hildebrandt medium	$\frac{1}{4}$	SH	$\frac{1}{4}$	Schenk and Hildebrandt (1972),
$\frac{1}{4}$ SH + vit B5	Schenk and Hildebrandt medium	$\frac{1}{4}$	Gamborg's B5 medium	Full	Schenk and Hildebrandt (1972), Gamborg <i>et al.</i> (1968)
DKW	Driver Kuniyuki Walnut medium	Full	DKW	Full	Driver and Kuniyuki (1984)
$\frac{1}{2}$ DKW	Driver Kuniyuki Walnut medium	$\frac{1}{2}$	DKW	$\frac{1}{2}$	Driver and Kuniyuki (1984)
$\frac{1}{4}$ DKW	Driver Kuniyuki Walnut medium	$\frac{1}{4}$	DKW	$\frac{1}{4}$	Driver and Kuniyuki (1984)
NRM	NRM	Full	NRM	Full	Nas and Read (2004)
$\frac{1}{2}$ NRM	NRM	$\frac{1}{2}$	NRM	$\frac{1}{2}$	Nas and Read (2004)
$\frac{1}{4}$ NRM	NRM	$\frac{1}{4}$	NRM	$\frac{1}{4}$	Nas and Read (2004)

Table 1. The different culture media used to improve the C. avellana hairy roots growth and development

Measurement of hairy roots growth and tissue browning

In this study, all experiments focused on promising C. *avellana* L. hairy roots growth, and two features (growth rate and tissue browning) were assessed. The hairy root growth rate was evaluated according to the following equation and tissue browning was calculated by using the non-parametric one-way Kruskal–Wallis test (P < 0.05). Browning tissue was represented on

scales of 1-4 (yellow, light brown, dark brown, black). The data were analyzed by ANOVA using the SPSS (version 15.0) and Duncan's multiple range test (P < 0.05) was applied to the assessment of the statistically significant differences among the mean values. Excel software (2016 version) was used to drawing the graphs.

```
Growth rate of dry weight (GRDW)
= Secondary dry weight – Primitive dry weight
Primitive dry weight
```

Paclitaxel detection

Ultimately, the presence of PC has been confirmed in hairy roots using high-performance liquid chromatography (HPLC). Paclitaxel content has been isolated according to the following steps: The freezedried hairy roots powders were ultrasonicated in 8 mL methanol for 30 min followed with the centrifugation (2500×g) to separate the debris. Then the supernatant was desiccated with a rotary evaporator and dissolved in 2 mL water and dichloromethane (1:1, v/ v), and centrifuged for 15 min at 2500×g. The isolated dichloromethane phase was evaporated under vacuumand resolved in 100 µL HPLC grade methanol. It, finally, was filtered with a 0.45 µm syringe filter and injected into the HPLC system (Waters, Milford, MA 01757), with a C-18 column (Develosil, 250×4.5 [NW], Seto, Aichi, Japan) and UV detector at 227 nm). The solution of acetonitrile and water (60:40), at a flow rate of 1 mL min⁻¹ were set up to PC tracing. The genuine paclitaxel (Sigma-Aldrich, T7402) was used as an external standard.

Results

Culture media amendment experiments

Some media composition were assessed in regard of improving hairy roots growth in solid nursery media. The media composition significantly affected GRDW. Reducing salts in the culture medium on one hand and adding B5 vitamins to the culture medium on the other hand, improved the growth of the hairy roots. WPM basic medium had an enhancing effect on the hairy roots growth rate compared to SH, DKW, NRM media. $\frac{1}{4}$ strength of WPM significantly improved GRDW (49.8) (Fig. 1A). The lower growth rates was obtained in DKW (Fig. 1A). Vitamins of B5 medium have a significant effect on root growth. The alternation of the vitamins of

the two superlative media, WPM and SH media, with B5 vitamins, highly augmented the growth of hairy roots. Accordingly, $\frac{1}{4}$ WPM + vit B5 resulted the in highest GRDW (63.1) (Fig. 2A).

The effect of nutritional elements of the culture media, including media main composition and intensities of salts and vitamin composition on hairy roots growth and development, were evaluated in the liquid proliferation medium, too. It can be interpreted from the results that the composition and intensity of the salts significantly affected growth indexes. The improved GRDW was obtained from SH basic media in comparison with NRM and DKW and WPM (Fig. 1B). The lowest GRDW (0.62) was obtained in DKW. Besides, reducing the salt intensity significantly affected the growth rate of hairy roots. Accordingly, the reduction of salt concentration to $\frac{1}{4}$ intensity in media improved the growth rate. The highest GRDW (49.8) were obtained from $\frac{1}{4}$ SH media (Fig. 1B). Similar to solid nursery media, the composition of vitamins in media has a significant impact on the growth rate of hairy roots in liquid media. The exchange of original vitamins composition of media to B5 medium vitamins improved the hairy roots growth rate in both SH and WPM media. Significantly, the best GRDW (63.14) have been obtained from $\frac{1}{4}$ SH + vit B5 (Fig. 2B).

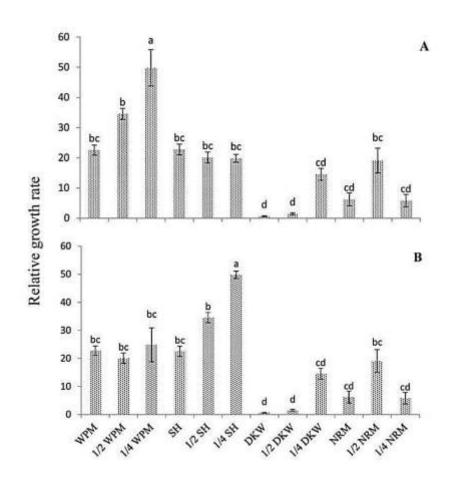


Fig. 1. Effect of different culture media on the growth rate of the dry weight of hazelnut hairy roots in (A) solid nursery medium, (B) liquid culture medium; Duncan's multiple range test was applied to the comparison of the means. Different letters on the bars refer to significant differences.

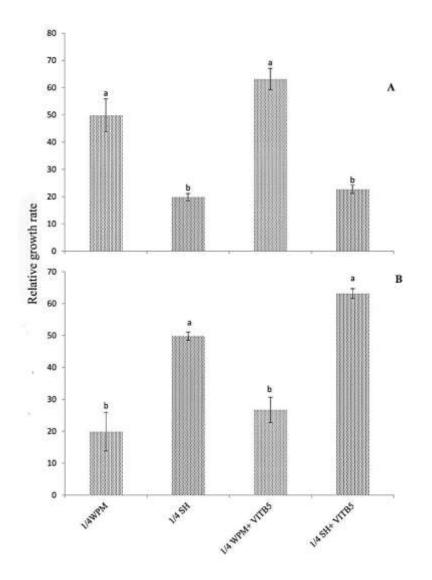


Fig. 2. Effect of replacement of SH and WPM media vitamins with B5 medium vitamins in (A) solid nursery media, (B) liquid culture medium on the growth of the hairy roots; Duncan's multiple range test was applied to compare the means. Different letters on the bars refer to significant differences.

Generally, during hairy roots induction, the browning of the explants started from the wound site and spread over the explants and hairy roots. Another experiment was performed to assess the effects of the different concentrations of ascorbic acid (AA) and citric acid (CA) (vitamin C) (0, 50, 100, 150, mg l⁻¹) on *C. avellana* L. hairy roots browning. Browning of the hairy roots occurred 2-3 days after hairy roots transferring in liquid media. A significant difference was found between the control (0 mg l⁻¹ AA + CA) and applying the combination of anti-browning agents, interpreted

from the univariate analysis (Kruskal–Wallis test) (Chisquare: 14.3; Asymp. Sig: 0.003) which indicated that application of AA + CA decreased the amount of hairy roots browning and the lowest browning index was observed at 100 mg Γ^1 AA + CA (Fig. 3). A nonsignificant reduction of hairy root browning was detected at a low concentration of AA + CA (50 mg Γ^1) (Fig. 3). The high concentration of AA + CA (150 mg Γ^1) weakened the growth rate (Fig. 4).

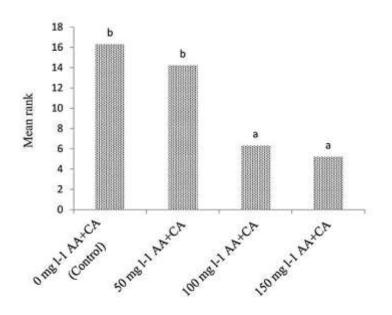


Fig. 3. Effect of antioxidants (AA + CA) application on hairy roots browning of hazelnut in liquid proliferation medium. The analysis was done with the Kruskal–Wallis test. Treatments with different letters are significantly different (p < 0.05). AA: ascorbic acid, CA: citric acid.

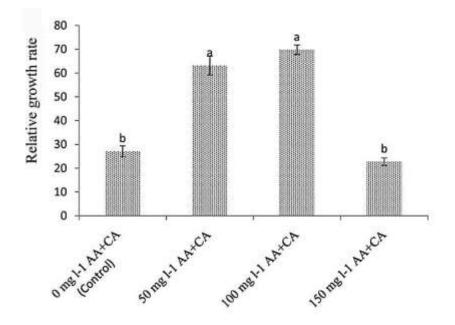


Fig. 4. Effect of antioxidants (AA + CA) application on the growth rate of hazelnut hairy root culture in liquid proliferation medium. Duncan's multiple range test was applied to compare the means. Different letters on the bars refer to significant differences (p < 0.05). AA: ascorbic acid, CA: citric acid.

Paclitaxel detection

HPLC analysis was used to confirm the intercellular PC content of hairy roots in the present study. The total yield of PC concentration in the non-elicited hairy root was evaluated 4.02 μ g g⁻¹(DW) at the retention time (t_R) 8.3 min.

Discussion

The effect of culture media, different intensities of basal compounds, and combinations of vitamins in culture media on C. avellana hairy roots growth and development were studied. Culture media amendment studies were designed in three independent experiments. In the solid nursery culture media conditions, regarding the rate of secondary dry weight to primary dry weight (GRDW) of hairy roots, besides the culture media, using the lower concentration of nutrients significantly increased GRDW. Accordingly, 1/4 WPM medium was the most effective, and DKW was the least efficient medium among all assesd media. As well, vitamin composition in culture media significantly affected the growth rate. The alternation of vitamin composition in culture media with Gamborg's B5 medium vitamins highly improved the growth rate of hair roots, and 1/4 WPM + vitB5 was even more effective than ¹/₄ WPM. In the section which the hairy roots transferred to liquid media to proceed with the growth and development, similar results were obtained. Reduction of the concentration of nutrient media had an influential impact on the growth rate with the difference that 1/4 SH media was the best of all media. Additionally, 1/4 SH + vitB5 improved the GRDW in comparison with 1/4 SH. The effect of culture media and the intensity of nutrients for thriving culture vary for different purposes and plant species. Several efforts to improve hazelnut tissue culture have indicated DKW and NRM are efficient C. avellana multiplication. Shoot proliferation was superior on a modified DKW medium or a combination of DKW

medium and WPM to MS, WPM, Perez-Tornero medium (PT) (Perez-Tornero et al., 2000) and Anderson (1983) medium (Damiano et al., 2005; Yu and Reed, 1993). Also, Nas and Read Medium (NRM), a newer medium formulated based on hazelnut kernel composition, was introduced as an efficient medium for hazelnut micropropagation (Nas and Read, 2004). The superior callus induction was obtained from NRM medium (Shirazi et al., 2020). In contrast, the solitary study in hazelnut hairy roots indicated that WPM medium was significantly more effective in hairy roots induction than DKW and MS media (Jalalipour Parizi et al., 2020). Our results, supportingly, showed that WPM media improved hairy roots growth rate in solid nursery culture media, and also DKW and NRM are inferior ones. SH media has been used to Genista tinctoria hairy root culture (Łuczkiewicz and Kokotkiewicz, 2005), and performed the best for Angelica gigas (Xu et al., 2009), Polygonum tinctorium Lour (Young-Am et al., 2000), and Plumbago zeylanica (Sivanesan and Jeong, 2009) hairy roots. Diluted SH media increased the growth rate of hairy roots in Catharanthus roseus (Jung et al., 1994), Scutellaria baicalensis (Leea et al., 2013), Angelica gigas (Xu et al., 2009). Similar to the results of the present study, the diminution of the intensity of culture media nutrients performed the best growth rate in C. avellana hairy roots induction (Jalalipour Parizi et al., 2020).

In general, during hairy roots induction, the browning of explants started from the wound site and spread over the explants and hairy roots. Exogenous AA and CA are included in antioxidants compounds that reduce oxidative stress and impede oxidation of phenolic compounds and, subsequently prevent tissue browning (Smirnoff, 2005). While, these compounds exert a negative effect on *Agrobacterium* growth in co-culture medium (Rana *et al.*, 2016), minimize the explants browning and hairy roots browning (Hassan

and Belbasi, 2017). Some studies revealed that application of the combination of AA and CA was remarkably efficient to inhibit the hairy roots browning (Hassan and Belbasi, 2017). It has been inferred from our results that, a combination of 100 mg $I^{-1} AA + AC$ reduces the hazelnut hairy roots browning and improves hairy roots growth. However, higher concentrations of AA + CA not only did not have significant effects on the hairy roots browning; but also reduced root growth.

Conclusions

The growth rate of hazelnut hairy roots has been improved by modification of culture media compositions. The culture media, the intensity of the mineral salts, and the combination of vitamins significantly affected the growth of hairy roots. Accordingly, ¹/₄ WPM + vitB5 and ¹/₄ SH + vitB5 were the efficient media for hairy roots growth and development in solid nursery and proliferation liquid culture media, respectively. Furthermore, the application of 100 mg Γ^1 AA + CA reduced the browning of hairy roots and improved their growth rate.

Conflict of interests

The authors declare that they have no competing interest.

References

- Ashrafi EN, Vahdati K, Ebrahimzadeh H, Mirmasoumi M, Lotfi N (2009) Optimization of walnut tissue culture medium using seed composition. Horticulture, Environment and Biotechnology. 50(2), 148-153.
- Ashrafi EN, Vahdati K, Ebrahimzadeh H, Mirmasoumi M (2010) Analysis of *in-vitro* explants mineral contents to modify medium mineral composition for enhancing growth of Persian walnut (*Juglans regia* L.). Journal of Food, Agriculture & Environment. 8(2), 325-329.

- Alasalvar C, Karamać M, Amarowicz R, Shahidi F (2006) Antioxidant and antiradical activities in extracts of hazelnut kernel (*Corylus avellana* L.) and hazelnut green leafy cover. Journal of Agricultural and Food Chemistry. 54(13), 4826-4832.
- Amaral JS, Ferreres F, Andrade PB, Valentão P (2005)
 Phenolic profile of hazelnut (*Corylus avellana*L.) leaves cultivars grown in Portugal. Natural
 Product Research. 19(2), 157-163.
- Anderson W (1983) Micropropagation of filberts, Corylus avellana, Combined proceedings International Plant Propagators' Society. 33,132-137.
- Anthony P, Davey MR (2010) Plant Cell Culture: Essential Methods. Wiley-Blackwell.
- Bestoso F, Ottaggio L, Armirotti A, Balbi A (2006) *In vitro* cell cultures obtained from different explants of *Corylus avellana* produce Taxol and taxanes. BMC Biotechnology. 6(1), 45.
- Damiano C, Catenaro E, Giovinazzi J, Frattarelli A, Caboni E (2005) Micropropagation of hazelnut (*Corylus avellana*). Acta Hort. 686, 221-226.
- Driver JA, Kuniyuki AH (1984) *In vitro* propagation of Paradox walnut rootstock. HortScience. 19(4), 507-509.
- Eshghi Khas M, Abbasifar A, ValizadehKaji B (2020) Optimization of in vitro propagation of purple passion fruit (*Passiflora edulis*), an important medicinal and ornamental plant. International Journal of Horticultural Science and Technology. 7(3), 305-14.
- Gallego A, Imseng N, Bonfill M, Cusido RM (2015) Development of a hazel cell culture-based paclitaxel and baccatin III production process on a benchtop scale. Journal of Biotechnology. 195, 93-102.
- Gamborg OLc, Miller RA, Ojima K (1968) Nutrient requirements of suspension cultures of

soybean root cells. Experimental Cell Research. 50(1), 151-158.

- Giri A, Narasu M (2000) Transgenic hairy roots. recent trends and applications. Biotechnology Advances. 18, 1-22.
- Hassan SA, Belbasi Z (2017) Improvement of hairy root induction in Artemisia annua by various strains of Agrobacterium rhizogenes. Banat's Journal of Biotechnology. 8(15), 25.
- Hoffman A (1998) Bioprospecting for taxol in angiosperm plant extracts-using high performance liquid chromatography thermospray mass spectroscopy to detect the anticancer agent and its related metabolites in Filbert trees. Spectroscopy. 13, 22-32.
- Jalalipour Parizi K, Rahpeyma SA, Pourseyedi S (2020) The novel paclitaxel-producing system: establishment of *Corylus avellana* L. hairy root culture. *In Vitro* Cellular & Developmental Biology-Plant. 56, 290–297.
- Jung K-H, Kwak SS, Choi CY, Liu JR (1994) Development of two stage culture process by optimization of inorganic salts for improving catharanthine production in hairy root cultures of *Catharanthus roseus*. Journal of Fermentation and Bioengineering. 77(1), 57-61.
- Kim JA, Baek K-H, Son YM, Son SH, Shin H (2009) Hairy root cultures of *Taxus cuspidate* for enhanced production of paclitaxel. Journal of the Korean Society for Applied Biological Chemistry. 52(2), 144-150.
- Kohler DR, Goldspiel BR (1994) Paclitaxel (taxol). Pharmacotherapy: The Journal of Human Pharmacology and Drug Therapy. 14(1), 3-34.
- Kumar P, Singh B, Thakur V, Thakur A (2019) Hyperproduction of taxol from *Aspergillus fumigatus*, an endophytic fungus isolated from

Taxus sp. of the Northern Himalayan region. Biotechnology Reports. 24, e00395.

- Leea SW, Kim Y, Uddin MR, Kwon D (2013) resveratrol production from hairy root cultures of *Scutellaria baicalensis*. Natural Product Communications. 8, 609-611.
- Lloyd G, McCown B (1981) Woody Plant Medium: A mineral nutrient formulation for microculture of woody plant species. HortScience 16, 453.
- Łuczkiewicz M, Kokotkiewicz A (2005) Co-cultures of shoots and hairy roots of *Genista tinctoria* L. for synthesis and biotransformation of large amounts of phytoestrogens. Plant Science. 169, 862-871.
- Naderi D, Mahmoudi E (2017) In vitro regeneration of iranian melon (Cucumis melo L.'Samsoori') antibiotic using and benzyl adenine micropropagation of Cucumis melo L 'Samsoori'. International Journal of Horticultural Science and Technology. 4(1), 117-26.
- Nas MN, Read PE (2004) A hypothesis for the development of a defined tissue culture medium of higher plants and micropropagation of hazelnuts. Scientia Horticulturae. 101(1-2), 189-200.
- Perez-Tornero O, Lopez J, Egea J, Burgos L (2000) Effect of basal media and growth regulators on the *in vitro* propagation of apricot (*Prunus armenica* L.) cv. Canino. The Journal of Horticultural Science and Biotechnology. 75(3), 283-286.
- Rahpeyma S-A, Moieni A, Jalali-Javaran M (2017) Enhancement of paclitaxel content in induced tetraploid *Corylus avellana* L. cell suspension culture with regulating the expression of genes in paclitaxel biosynthetic pathway. Acta Physiologiae Plantarum. 39(10), 241.

- Rahpeyma SA, Moieni A, Jalali Javaran M (2015)
 Paclitaxel production is enhanced in suspension- cultured hazel (Corylus avellana L.) cells by using a combination of sugar, precursor, and elicitor. Engineering in Life Sciences 15(2), 234-242.
- Rana M, Han Z-X, Song D-P, Liu G-F (2016) Effect of medium supplements on Agrobacterium rhizogenes mediated hairy root induction from the callus tissues of Camellia sinensis var. sinensis. International Journal of Molecular Sciences 17, 1132.
- Salehi M, Moieni A, Safaie N (2017) A novel medium for enhancing callus growth of hazel (*Corylus* avellana L.). Scientific Reports. 7(1), 15598.
- Salehi M, Moieni A, Safaie N, Farhadi S (2019a) Elicitors derived from endophytic fungi Chaetomium globosum and Paraconiothyrium brasiliense enhance paclitaxel production in Corylus avellana cell suspension culture. Plant Cell, Tissue and Organ Culture. 136(1), 161-171.
- Salehi M, Moieni A, Safaie N, Farhadi S (2019b) New synergistic co-culture of *Corylus avellana* cells and Epicoccum nigrum for paclitaxel production. Journal of Industrial Microbiology & Biotechnology. 46(5), 613-623.
- Sarikhani H, Sarikhani-Khorami H (2021) Effect of light quality on micropropagation and some morphological properties of cadaman avimag (*Prunus persica × P. davidiana*) rootstock. International Journal of Horticultural Science and Technology. 8(1), 51-65.
- Schenk RU, Hildebrandt A (1972) Medium and techniques for induction and growth of monocotyledonous and dicotyledonous plant cell cultures. Canadian Journal of Botany. 50(1), 199-204.

- Schiff PB, Fant J, Horwitz SB (1979) Promotion of microtubule assembly *in vitro* by taxol. Nature 277(5698), 665.
- Service RF (2000) Hazel trees offer new source of cancer drug. Science (New York, NY) 288(5463), 27.
- Shanks JV, Morgan J (1999) Plant 'hairy root' culture. Current Opinion in Biotechnology. 10(2), 151-155.
- Sharma P, Padh H, Shrivastava N (2013) Hairy root cultures: A suitable biological system for studying secondary metabolic pathways in plants. Engineering in Life Sciences. 13(1), 62-75.
- Shirazi MR, Rahpeyma SA, Zolala J (2020) A new approach to prevent hazelnut callus browning by modification of sub-culture. Biologia Plantarum. 64(1), 417-421.
- Sivanesan I, Jeong BR (2009) Induction and establishment of adventitious and hairy root cultures of Plumbago zeylanica L. African Journal of Biotechnology. 8(20), 5294-5300.
- Smirnoff N (2005) Ascorbate, tocopherol and carotenoids: metabolism, pathway engineering and functions in: Smirnoff, N (Ed.) Antioxidants and reactive oxygen species in plants. Blackwell Publishing Ltd, Oxford, UK, pp. 53-87.
- Syklowska-Baranek K, Pietrosiuk A, Kokoszka A, Furmanowa M (2009) Enhancement of taxane production in hairy root culture of *Taxus x media* var. Hicksii. Journal of Plant Physiology. 166(17), 1950-1954.
- Sykłowska-Baranek K, Rymaszewski W, Gaweł M, Rokicki P (2019) Comparison of elicitor-based effects on metabolic responses of *Taxus× media* hairy roots in perfluorodecalinsupported two-phase culture system. Plant Cell Reports. 38(1), 85-99.

- Vahdati K, Ashrafi EN, Ebrahimzadeh H and Mirmasoumi M (2009) Improved micropropagation of walnut (*Juglans regia* L.) on media optimized for growth based upon mineral content of walnut seed. Acta Horticulturae 839, 117-124
- Xu H, Park J, Kim YK, Park NI, Lee SY, Park SU (2009) Optimization of growth and pyranocoumarins production in hairy root culture of *Angelica gigas* Nakai. Journal of Medicinal Plants Research. 3, 978-981.
- Young-Am C, Yu HS, Song JS, Chun HK, Park SU (2000) Indigo production in hairy root cultures of *Polygonum tinctorium* Lour. Biotechnology Letters. 22(19), 1527-1530.
- Yu X, Reed BM (1993) Improved shoot multiplication of mature hazelnut (*Corylus avellana* L.) *in vitro* using glucose as a carbon source. Plant cell reports 12(5), 256-259.